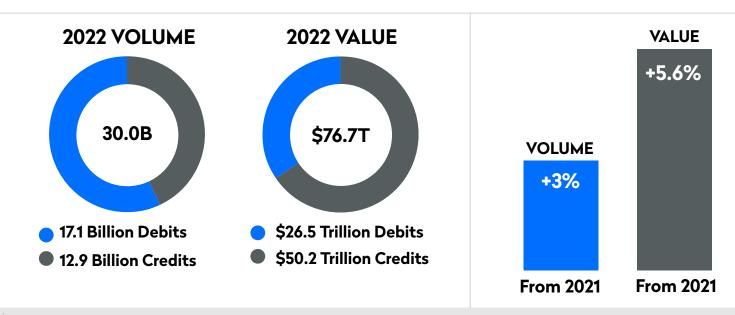
2022 ACH NETWORK VOLUME AND VALUE


30.0B Payments Totaling **\$76.7T**



Think about it:

The total volume of 2022's ACH payments translates to approximately 89 payments per American.

2022 Volume Breakdown



Value has increased by MORE THAN \$1T every year for the last 10 years



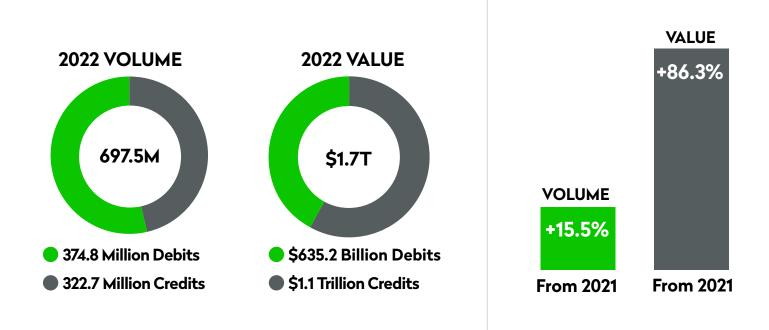
Nacha.org

°2023 Nacha. All rights reserved.



SAME DAY ACH 2022

697.5M Payments Totaling \$1.7T



Did You Know:

2022 was the first year Same Day ACH value passed the \$1 trillion mark, helped by the new per payment limit of \$1 million.

In 2022, Same Day ACH moved an average 2.8 million payments a day with a daily total average value of \$6.8 billion.

Same Day ACH for Business-to-Business payments increased 44% in 2022.



Nacha.org



°2023 Nacha. All rights reserved.