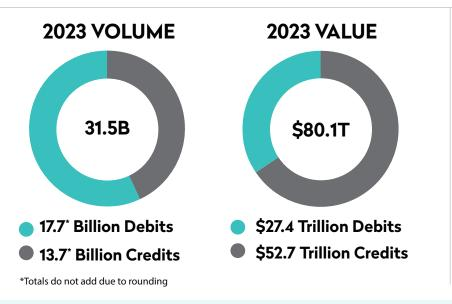
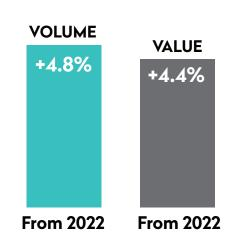
2023 ACH NETWORK VOLUME AND VALUE

31.5B Payments Totaling \$80.1T





126M

Think about it:

The ACH Network averaged more than 126 million payments per day.



Think about it:

The total volume of 2023's ACH payments translates to approximately 94 payments per American.

2023 Volume Breakdown

B₂B

Direct Deposit

Internet

P₂P

Healthcare







+10.8% 6.6B

+3.3% 8.3B

+5.7%

330M

+7.7% 488M

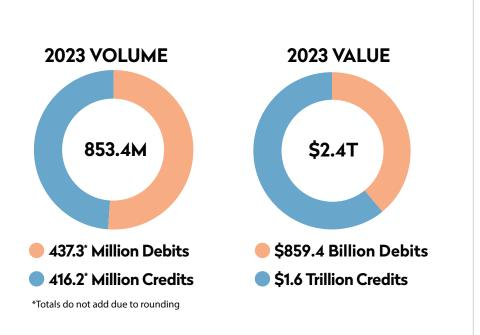
Value has increased by MORE THAN \$1T every year for the last 11 years

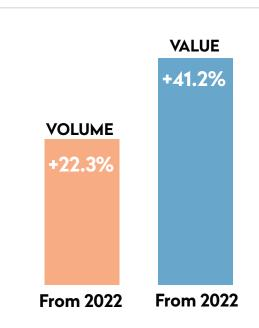




SAME DAY ACH 2023

853.4M Payments Totaling \$2.4T







Did You Know:

2023 was the first year Same Day ACH value passed the \$2 trillion mark.

In 2023, Same Day ACH moved an average 3.4 million payments a day with a daily total average value of \$9.7 billion.

